Kansas Law Enforcement Officers Killed or Assaulted In the Line of Duty



Kansas Bureau of Investigation

Law Enforcement Officers Killed in the Line of Duty 2012





Police Officer Jeffrey Glenn Atherly Topeka Police Department

End of Watch: Friday, December 16, 2012

Age:29Tour:1 year, 8 monthsBadge #:155Cause:GunfireIncident Date:12/16/2012Weapon:HandgunSuspect:Shot and killed

Police Officer Jeff Atherly and Corporal David Gogian were shot and killed while checking on a suspicious vehicle in a grocery store parking lot shortly after 6:00 pm.

Several minutes after making contact with the subjects in the vehicle one of them opened fire, fatally wounding Officer Atherly and Corporal Gogian. The subject who opened fire fled in the vehicle. He was located in a home where he barricaded himself for several hours. He was eventually shot and killed after exiting the home while carrying a firearm.

Officer Atherly had served with the Topeka Police Department for just under two years. He is survived by his two children.





Corporal

David Scott Gogian

Topeka Police Department

End of Watch: Friday, December 16, 2012

Corporal David Gogian and Police Officer Jeff Atherly were shot and killed while checking on a suspicious vehicle in a grocery store parking lot shortly after 6:00 pm.

Several minutes after making contact with the subjects in the vehicle one of them opened fire, fatally wounding Officer Atherly and Corporal Gogian. The subject who opened fire fled in the vehicle. He was located in a home where he barricaded himself for several hours. He was eventually shot and killed after exiting the home while carrying a firearm.

Corporal Gogian was a U.S. military veteran and had served with the Topeka Police Department for eight years. He is survived by his wife and four children.

Tour: 8 years, 3 months

50

Badge #: 408

Age:

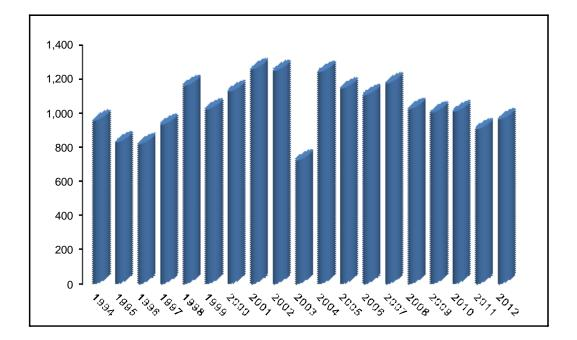
Cause: Gunfire

Incident Date: 12/16/2012

Weapon: Handgun

Suspect: Shot and killed

LAW ENFORCEMENT OFFICERS ASSAULTED TREND 1994-2012



•

Year	LEO	Percent
Reported	Assaults	of Change
1994	956	
1995	830	-13.2%
1996	819	-1.3%
1997	933	13.9%
1998	1,159	24.2%
1999	1,023	-11.7%
2000	1,128	10.3%
2001	1,257	11.4%
2002	1,248	-0.7%
2003*	724	-42.0%
2004	1,241	71.4%
2005	1,145	-7.7%
2006	1,105	-3.5%
2007	1,175	6.3%
2008	1,024	-12.9%
2009	1,004	-2.0%
2010	1,010	0.6%
2011	907	-10.2%
2012	964	6.3%

- Assaults on law enforcement officers, while declining in recent years, has remained consistent since 1994.
- Anomalies in 2003 data appear to be the result of low numbers reported by Wichita PD. When using their average the total remains close to 1,000

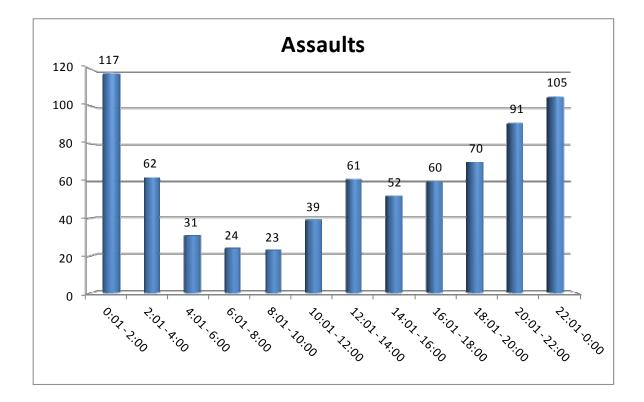
ASSAULTS ON LAW ENFORCEMENT OFFICERS ASSIGNMENT BY CIRCUMSTANCES ASSAULTS CLEARED 2012

	Two Person	One Person Vehicle		Detective		Other	
Circumstance	Vehicle	Alone	Assisted	Alone	Assisted	Alone	Assisted
Disturbance	18	79	293	0	4	7	13
Burglary	0	2	6	0	0	0	0
Robbery	1	1	3	0	0	0	0
Other Arrest	0	33	72	2	1	1	3
Civil Disorder	0	2	3	0	0	1	0
Prisoners	1	28	14	0	0	26	35
Suspicious	5	23	41	1	2	1	0
Ambush	0	0	0	0	0	0	1
Mentally Disturbed	0	3	27	2	0	0	11
Traffic Stop	3	42	69	0	2	0	6
All Other	6	16	40	2	1	3	5
Total	34	229	568	7	10	39	74

	Total	Assaults	Percent		2012	2011	2010
Circumstance	Assaults	Cleared	Cleared	Circumstance	Cleared	Cleared	Cleared
Disturbance	414	227	54.8%	Disturbance	54.8%	49.3%	51.7%
Burglary	8	4	50.0%	Burglary	50.0%	50.0%	57.1%
Robbery	5	0	-	Robbery	0.0%	20.0%	66.7%
Other Arrest	112	46	41.1%	Other Arrest	41.1%	29.9%	45.4%
Civil Disorder	6	2	33.3%	Civil Disorder	33.3%	33.3%	33.3%
Prisoners	104	24	23.1%	Prisoners	23.1%	28.2%	25.7%
Suspicious	73	36	49.3%	Suspicious	49.3%	53.3%	39.6%
Ambush	1	1	100.0%	Ambush	100.0%	100.0%	100.0%
Mentally Disturbed	43	20	46.5%	Mentally Disturb	46.5%	43.2%	47.6%
Traffic Stop	122	45	36.9%	Traffic Stop	36.9%	34.0%	37.0%
All Other	73	47	64.4%	All Other	64.4%	62.1%	61.1%
Total	961	452	47.0%	Total	47.0%	43.3%	45.9%

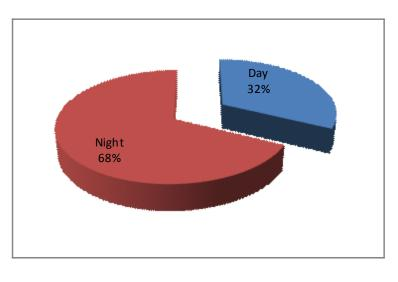
* 3 Incidents did not report the circumstance

ASSAULTS ON LAW ENFORCEMENT OFFICERS TWENTY-FOUR HOUR TREND 2012



Day vs. Night Assaults on Law Enforcement Officers

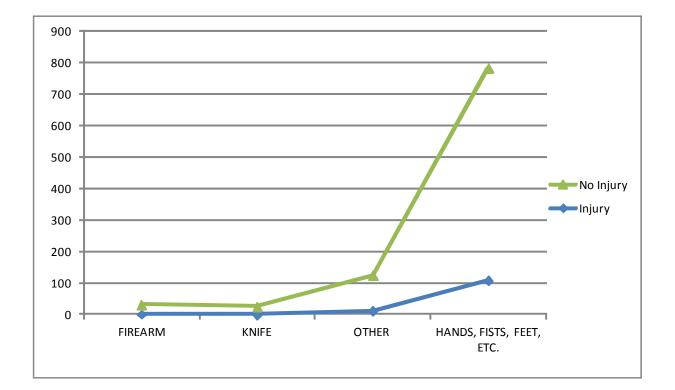
TIME		Assaults
	0:01 - 2:00	167
	2:01 - 4:00	83
	4:01 - 6:00	38
	6:01 - 8:00	26
	8:01 - 10:00	25
	10:01 - 12:00	45
	12:01 - 14:00	72
	14:01 - 16:00	67
	16:01 - 18:00	76
	18:01 - 20:00	93
	20:01 - 22:00	134
	22:01 -0:00	138
	Total	964



Day = 0601-1800 Night= 1801-0601

ASSAULTS ON LAW ENFORCEMENT OFFICERS OCCURANCE OF INJURY BY WEAPON 2012

Weapon	Injury	No Injury	Total
Firearms	1	31	32
Knife	0	26	26
Other	12	113	125
Personal (Hands, Fists, Feet)	108	673	781
Total	121	843	964



ASSAULTS ON LAW ENFORCEMENT OFFICERS WEAPON USE BY CIRCUMSTANCES 2012

Circumstances	Firearms	Knife	Other	Personal	Total
Disturbance	19	16	41	338	414
Burglary	0	0	0	8	8
Robbery	3	0	0	3	e
Other Arrest	2	4	9	97	112
Civil Disorder	0	0	1	6	7
Prisoners	0	0	5	99	104
Suspicious	2	1	18	52	73
Ambush	0	0	0	1	1
Mentally Disturbed	0	4	2	38	44
Traffic Stop	3	0	38	81	122
All Other	3	0	12	58	73
Totals	32	25	126	781	964

